FILTER RESULTS

Event name, bib number, or location...

Q

38th Frank Nealon Boston Tune-Up 15k (/results/34627) | 15

AGE GROUP 102018 Filt bton, MA

COUPON CODES AVAILABLE



i	COOPON CODES AVAILABLE	GEI	COD		
Overall r	results Corrections by RaceWire LLC (http://www.racewire.com)	≱ Ph	otos (/media/ı	aceid/3462	27) <u>l</u>
Rank	Athlete Name	Athlete Details	Time	Bib	Pin
1	RUBEN SANCA (/athlete/8220275)	31 M	47:28	442	*
2	DAN VASSALLO (/athlete/8220276)	32 M	47:49	400	*
3	BRONSON VENABLE (/athlete/8220277)	27 M	48:03	538	*
4	JOSEPH CARPENTER (/athlete/8220278)	28 M	48:46	555	*
5	DENNIS ROCHE (/athlete/8220279)	31 M	48:53	394	*
6	SCOTT MINDEL (/athlete/8220280)	31 M	49:08	380	*
7	BRAD MISH (/athlete/8220281)	30 M	49:22	578	*
8	JOSE ORTIZ (/athlete/8220282)	29 M	49:34	403	*
9	PAT FULLERTON (/athlete/8220283)	29 M	49:40	397	*
10	NEAL DARMODY (/athlete/8220284)	28 M	49:43	478	*
11	ROBERT ESPINOSA (/athlete/8220285)	33 M	49:56	660	*

6/29/2020, 4:15 PM 1 of 37

Rank ILTER RES	Athlete Name SULTS	Athlete Details	Time	Bib	Pi
12	ERIC MENDOZA (/athlete/8220286)	33 M	49:59	351	*
					Q,
13	PETER GILMORE (/athlete/8220287)	28 M	50:05	584	*
GENDER	AGE GROUP Custom Clear Filters				
14	ANDREW CHALMERS (/athlete/8220288)	28 M	50:21	404	*
15	JAIDIBY ZAPATA (/athlete/8220289)	33 M	50:34	516	*
16	MICHAEL SHROEDER (/athlete/8220290)	23 M	50:39	689	*
17	CHRISTOPHER BATTOO (/athlete/8220291)	30 M	50:44	364	*
18	MATTHEW GARFIELD (/athlete/8220292)	30 M	50:46	662	*
19	PATRICK CARON (/athlete/8220293)	20 M	50:47	595	*
20	GLARIUS ROP (/athlete/8220294)	34 M	50:48	393	*
21	DAVID BEDOYA (/athlete/8220295)	41 M	50:49	576	*
22	ANDREW ERSKINE (/athlete/8220296)	26 M	50:57	543	*
23	MICHAEL CREEDON (/athlete/8220297)	25 M	51:01	610	*
24	CHRISTOPHER ANTUNES (/athlete/8220298)	36 M	51:04	484	*
25	DAN SMITH (/athlete/8220299)	39 M	51:06	392	*
26	PAUL REILLY (/athlete/8220300)	38 M	51:11	606	*
27	SHAUN DEVER (/athlete/8220301)	31 M	51:13	362	*
28	IAN NEILL (/athlete/8220302)	33 M	51:14	473	×
29	DANIEL RABOIN (/athlete/8220303)	26 M	51:20	373	*
30	JACOB WORMALD (/athlete/8220304)	22 M	51:32	267	*

Rank ILTER RES	Athlete Name SULTS	Athlete Details	Time	Bib	Pi
31	SAM GRAY (/athlete/8220305)	22 M	51:33	6377	*
32	CHRISW ALLEN (/athlete/8220306)	24 M	51:35	679	Q.
GENDER		30.184	51:36	261	*
33	TJ UNGER (/athlete/8220307)	39 M	51:30	361	
34	ANDREW GARDINER (/athlete/8220308)	52 M	51:39	592	*
35	LEE DANFORTH (/athlete/8220309)	39 M	51:45	696	*
36	MARK RABASCO (/athlete/8220310)	23 M	51:53	496	*
37	JUDSON CAKE (/athlete/8220311)	40 M	51:53	349	*
38	RYAN CARRARA (/athlete/8220312)	41 M	52:00	370	*
39	SCOTT VANDERMOLEN (/athlete/8220313)	29 M	52:11	563	*
40	NAT LARSON (/athlete/8220314)	55 M	52:18	422	*
41	BRIAN GILLIGAN (/athlete/8220315)	23 M	52:19	408	*
42	NICK ROOSA (/athlete/8220316)	32 M	52:21	493	*
43	JARED BURRIS (/athlete/8220317)	25 M	52:23	326	*
44	BRENDAN MEEHAN (/athlete/8220318)	25 M	52:30	472	*
45	DERIK NOLAND (/athlete/8220319)	23 M	52:41	491	*
46	STEPHEN POLITO (/athlete/8220320)	28 M	52:48	590	*
47	JASON REILLY (/athlete/8220321)	35 M	52:50	579	*
48	DAVID METZGER (/athlete/8220322)	31 M	52:51	483	*
49	BRANDYN NARO (/athlete/8220323)	31 M	52:55	60	*

Rank ILTER RES	Athlete Name SULTS	Athlete Details	Time	Bib	P
50	MATTHEW MEAGHER (/athlete/8220324)	31 M	52:57	603	×
					Q,
51	JEFF JONES (/athlete/8220325)	48 M	52:58	463	*
GENDER	AGE GROUP Custom Clear Filters				
52	KENT LEMME (/athlete/8220326)	51 M	53:14	423	*
53	CORY SINOTTE (/athlete/8220327)	26 M	53:16	518	*
54	AARON PRICE (/athlete/8220328)	41 M	53:24	564	*
55	MARK MCDERMOTT (/athlete/8220329)	33 M	53:40	6386	*
56	ROBERT JACKMAN (/athlete/8220330)	35 M	53:47	381	×
57	RACHEL SCHILKOWSKY (/athlete/8220331)	25 F	53:48	360	*
58	WESLEY MATHER (/athlete/8220332)	26 M	53:48	164	×
59	MICHAEL QUINTAL (/athlete/8220333)	40 M	53:56	607	*
60	ALAN BERNIER (/athlete/8220334)	43 M	54:05	382	×
61	SCOTT BURGER (/athlete/8220335)	27 M	54:10	419	×
62	SHAWN POWERS (/athlete/8220336)	43 M	54:17	57	×
63	ROBERT NORCROSS (/athlete/8220337)	36 M	54:19	527	×
64	JOHN LONGO (/athlete/8220338)	30 M	54:20	261	×
65	DAVID DECHELLIS (/athlete/8220339)	43 M	54:32	409	×
66	MIKE DITOCCO (/athlete/8220340)	24 M	54:35	238	×
67	GREGORY PICKLESIMER (/athlete/8220341)	51 M	54:39	487	×
68	JOE SHAIRS (/athlete/8220342)	49 M	54:55	384	· k

Rank ILTER RES	Athlete Name SULTS	Athlete Details	Time	Bib	P
69	MARK FURLER (/athlete/8220343)	35 M	54:58	529	*
					Q
70	TREVOR MUNGEAM (/athlete/8220344)	17 M	55:01	625	*
GENDER	AGE GROUP Custom Clear Filters				
71	ADAM GOODE (/athlete/8220345)	34 M	55:06	313	*
72	MICHAEL SLINSKEY (/athlete/8220346)	48 M	55:10	674	*
73	MARK REEDER (/athlete/8220347)	58 M	55:12	285	*
74	PATRICK BUGBEE (/athlete/8220348)	34 M	55:14	325	*
75	TODD CALLAGHAN (/athlete/8220349)	48 M	55:18	383	*
76	LINDSAY SMITH (/athlete/8220350)	30 M	55:18	580	*
77	JAMES CALLAGHAN (/athlete/8220351)	48 M	55:19	550	×
78	ANDREW SPAULDING (/athlete/8220353)	47 M	55:27	412	×
78	DAVID PERLOFF (/athlete/8220352)	24 M	55:27	340	×
80	BRIAN CULLINAN (/athlete/8220354)	37 M	55:31	479	*
81	JOSHUA PERKS (/athlete/8220355)	43 M	55:38	482	×
82	ERIK VANDENDRIES (/athlete/8220356)	53 M	55:38	379	×
83	TODD PROKOP (/athlete/8220357)	33 M	55:45	530	×
84	KASIE ENMAN (/athlete/8220358)	38 F	55:48	514	×
85	KEVIN ALLIETTE (/athlete/8220359)	36 M	55:57	407	×
86	PAULO AMARAL (/athlete/8220360)	37 M	56:02	9	*
87	DANIEL DILLON (/athlete/8220361)	28 M	56:06	347	*

Rank FILTER RES	Athlete Name SULTS	Athlete Details	Time	Bib	Pin
88	MAGGIE MULLINS (/athlete/8220362)	24 F	56:07	420	*
89 GENDER	JASON CAKOUROS (/athlete/8220363) AGE GROUP Custom Clear Filters	52 M	56:10	332	Q
90	DAVE DUNHAM (/athlete/8220364)	54 M	56:22	395	*
91	MICHAEL LUEBECK (/athlete/8220365)	32 M	56:23	284	*
92	BRADFORD KLINEDINST (/athlete/8220366)	41 M	56:31	449	*
93	JAMES PAWLICKI (/athlete/8220367)	43 M	56:38	371	*
94	JOE O'LEARY (/athlete/8220368)	50 M	56:46	173	*
95	SCOTT ANDERSON (/athlete/8220369)	53 M	56:47	488	*
96	APRYL SABADOSA (/athlete/8220370)	34 F	56:49	452	*
97	KYLE COFFEE (/athlete/8220371)	27 M	56:50	162	*
98	ESTEBAN CARRIZOSA (/athlete/8220372)	37 M	56:50	687	*
99	THOMAS BECKUM (/athlete/8220373)	42 M	56:56	460	*
100	MICHAEL PAULIN (/athlete/8220374)	43 M	56:57	549	*
101	RYAN KERRIGAN (/athlete/8220375)	37 M	57:06	611	*
102	WILL SULLIVAN (/athlete/8220376)	24 M	57:08	253	*
103	JOHN SULLIVAN (/athlete/8220377)	57 M	57:08	502	*
104	BRYAN TRINQUE (/athlete/8220378)	34 M	57:11	443	*
105	WAYNE LEVY (/athlete/8220379)	52 M	57:24	573	*
106	SHELBY CUDDEBACK (/athlete/8220380)	22 F	57:26	366	*

Rank ILTER RES	Athlete Name SULTS	Athlete Details	Time	Bib	Pi
107	ARTHUR BESSE (/athlete/8220381)	45 M	57:27	402	×
					Q
108	PATRICK DORAN (/athlete/8220382)	30 M	57:28	201	*
GENDER	AGE GROUP Custom Clear Filters				
109	NICHOLAS COTTON (/athlete/8220383)	50 M	57:40	333	*
110	LARISSA PARK (/athlete/8220384)	37 F	57:42	6375	*
111	HEATHER MAHONEY (/athlete/8220385)	35 F	57:50	421	*
112	MARTIN TIGHE (/athlete/8220386)	59 M	57:54	525	*
112	REBECCA HILDRETH (/athlete/8220387)	27 F	57:54	466	*
114	JEFF GOUPIL (/athlete/8220388)	30 M	57:54	357	*
115	PAUL DAVIES (/athlete/8220389)	51 M	57:59	545	*
116	MICHAEL FRAYSSE (/athlete/8220390)	46 M	58:07	444	*
117	BRIAN RUHM (/athlete/8220391)	52 M	58:07	591	*
118	DIRK WALTHER (/athlete/8220392)	36 M	58:10	320	*
119	JONAH HULBERT (/athlete/8220393)	37 M	58:20	6388	*
120	TERRY MCNATT (/athlete/8220394)	53 M	58:23	216	*
121	DAVID GERVAIS (/athlete/8220395)	26 M	58:30	336	*
122	CHRISTIN DONESKI (/athlete/8220396)	47 F	58:31	406	*
123	NEIL MARTIN (/athlete/8220397)	40 M	58:33	217	*
124	BRIAN ALLEN (/athlete/8220398)	46 M	58:37	405	*
125	LAURA HAGLEY (/athlete/8220399)	33 F	58:38	557	*

Rank FILTER RES	Athlete Name SULTS	Athlete Details	Time	Bib	Pi
126	ALEJANDRO HEUCK (/athlete/8220400)	53 M	58:39	520	*
					0,
127	PATRICK BRICKLEY (/athlete/8220401)	41 M	58:41	627	*
GENDER	AGE GROUP Custom Clear Filters				
128	E J HRYNOWSKI (/athlete/8220403)	55 M	58:46	329	*
128	PATRICK HANEBERG (/athlete/8220402)	24 M	58:46	198	*
130	TROY LANGE (/athlete/8220404)	23 M	58:50	690	*
131	VICTOR ZUNIGA (/athlete/8220405)	39 M	58:55	582	*
132	SPENCER POLLOCK (/athlete/8220406)	43 M	58:56	203	*
133	LAUREN OPACHINSKI (/athlete/8220407)	30 F	59:01	399	*
134	CHRISTOPHER GERRY (/athlete/8220408)	26 M	59:05	161	*
135	INDY REID-SHAW (/athlete/8220409)	23 F	59:08	239	*
136	RYAN GOEBEL (/athlete/8220410)	41 M	59:12	503	*
137	KATRINA VASSALLO (/athlete/8220411)	29 F	59:15	608	*
138	COREY ROBINSON (/athlete/8220412)	28 M	59:16	181	*
139	DAVID CONSIGLI (/athlete/8220413)	53 M	59:23	551	*
140	BEVERLY ANTUNES (/athlete/8220414)	35 F	59:23	486	*
141	CAITLIN DIFAVA (/athlete/8220415)	32 F	59:34	319	*
142	TOM STEELE (/athlete/8220416)	42 M	59:38	107	*
143	DAN VERRINGTON (/athlete/8220417)	55 M	59:39	386	*
144	ANTHONY CRUDALE (/athlete/8220418)	41 M	59:40	685	*

Rank ILTER RES	Athlete Name SULTS	Athlete Details	Time	Bib	Pi
145	LAURA BRUSTOLON (/athlete/8220419)	30 F	59:47	259	*
					Q,
146	ERIN LOHRENZ (/athlete/8220420)	29 F	59:50	352	*
GENDER	AGE GROUP Custom Clear Filters				
147	CHRIS GOULD (/athlete/8220421)	52 M	59:51	437	*
148	NORM LARSON (/athlete/8220422)	62 M	59:53	476	*
149	SEAN HARPER (/athlete/8220423)	29 M	1:00:03	659	*
150	JOSEPH MORASSE (/athlete/8220424)	38 M	1:00:13	274	*
151	JOSHUA CURTIS (/athlete/8220425)	42 M	1:00:14	636	*
152	CHIP MELLEBY (/athlete/8220426)	39 M	1:00:23	378	*
153	NORMAN EVERETT (/athlete/8220427)	30 M	1:00:26	166	*
154	PHILIP SAVOY (/athlete/8220428)	55 M	1:00:29	117	*
155	MIKE EARLY (/athlete/8220429)	53 M	1:00:32	252	*
156	COLIN CORCORAN (/athlete/8220430)	13 M	1:00:34	6391	*
157	ALEX MCHENRY (/athlete/8220431)	52 M	1:00:35	83	*
158	HELEN BRESLER (/athlete/8220432)	35 F	1:00:47	519	*
159	GARY CATTARIN (/athlete/8220433)	55 M	1:00:50	376	*
160	NICK HOPLEY (/athlete/8220434)	49 M	1:00:50	424	*
161	NAKRI DAO (/athlete/8220435)	45 M	1:00:53	481	*
162	LINDSAY CLOSE (/athlete/8220436)	36 F	1:00:56	609	*
162	AMY BERNARD (/athlete/8220437)	40 F	1:00:56	467	*

Rank ILTER RES	Athlete Name SULTS	Athlete Details	Time	Bib	P
164	JIM HOWARD (/athlete/8220438)	59 M	1:00:57	586	×
					Q,
165	DAVID HARTMAN (/athlete/8220439)	30 M	1:01:08	641	*
GENDER	AGE GROUP Custom Clear Filters				
166	JOSE SERRANO (/athlete/8220440)	42 M	1:01:14	524	*
167	PHILIP CROCKER (/athlete/8220441)	38 M	1:01:25	4	×
168	JOHAN KELLER (/athlete/8220442)	33 M	1:01:37	263	*
168	BRIAN AUGER (/athlete/8220443)	42 M	1:01:37	136	*
170	MELISSA COONEY (/athlete/8220444)	38 F	1:01:38	6397	×
170	DOUGLAS COOK (/athlete/8220445)	53 M	1:01:38	304	×
172	SOPHIA MASCIARELLI (/athlete/8220446)	17 F	1:01:48	629	×
173	JONATHAN MORRIS (/athlete/8220447)	49 M	1:01:52	339	×
174	AMORY SALEM (/athlete/8220448)	43 F	1:01:53	305	×
175	DEBORAH SLASON (/athlete/8220449)	44 F	1:01:54	355	×
176	CAROLINE SHANNON (/athlete/8220450)	32 F	1:02:01	251	×
177	AMANDA WATTERS (/athlete/8220451)	37 F	1:02:07	553	×
178	CHRIS KELLY (/athlete/8220452)	56 M	1:02:09	477	×
179	SCOTT BROWN (/athlete/8220453)	59 M	1:02:15	541	×
180	DAVID LAPIERRE (/athlete/8220454)	54 M	1:02:24	80	×
181	ANDY MACDONALD (/athlete/8220455)	58 M	1:02:29	548	×
182	MARTY LECHLEIDER (/athlete/8220456)	60 M	1:02:32	457	*

Rank ILTER RES	Athlete Name SULTS	Athlete Details	Time	Bib	P
183	LESLIE O'DELL (/athlete/8220457)	41 F	1:02:34	535	*
					Q,
183 GENDER	MATTHEW BERGIEL (/athlete/8220458) AGE GROUP Custom Clear Filters	39 M	1:02:34	54	*
185	SUSAN MACLEOD (/athlete/8220459)	40 F	1:02:36	500	*
186	CAROLINE TURNER (/athlete/8220460)	22 F	1:02:37	244	×
187	CHRIS CANNING (/athlete/8220461)	28 M	1:02:46	231	×
188	PAUL HAMMOND (/athlete/8220462)	58 M	1:02:52	414	×
189	PAUL YOUNG (/athlete/8220463)	52 M	1:02:55	556	×
190	DAVID LOUTZENHEISER (/athlete/8220464)	51 M	1:02:56	204	×
191	DOUG MARTYN (/athlete/8220465)	58 M	1:02:56	475	×
192	KYLE MACQUEEN FELDMAN (/athlete/8220466)	32 F	1:03:07	599	×
193	JOHN BARRETT (/athlete/8220467)	48 M	1:03:13	554	×
194	COTTON HEWES (/athlete/8220468)	16 M	1:03:20	456	×
195	WILLY CHAMPAGNE (/athlete/8220469)	22 M	1:03:21	258	×
196	DENNIS FLOYD (/athlete/8220470)	41 M	1:03:25	233	×
197	JAMES GOODBERLET (/athlete/8220471)	56 M	1:03:26	646	×
198	KEVIN CHRISTIE (/athlete/8220472)	60 M	1:03:27	450	×
199	WILLIAM DIXON (/athlete/8220473)	70 M	1:03:29	368	×
200	MARK TEBBE (/athlete/8220474)	52 M	1:03:31	158	×
201	MIKE LESCARBEAU (/athlete/8220475)	47 M	1:03:40	418	k

Rank ILTER RES	Athlete Name SULTS	Athlete Details	Time	Bib	P
202	XI CHEN (/athlete/8220476)	30 F	1:03:44	109	×
					Q,
203 GENDER	JOSEPH ANDERSON (/athlete/8220477) AGE GROUP Custom Clear Filters	42 M	1:03:48	323	*
204	KEN GOODIN (/athlete/8220478)	63 M	1:03:50	287	*
204	PETER LAGOY (/athlete/8220479)	58 M	1:03:50	345	×
206	TOM VARICK (/athlete/8220480)	53 M	1:03:57	120	×
206	ROSS ANDERSON (/athlete/8220481)	38 M	1:03:57	315	×
208	NICOLE HAMILTON (/athlete/8220482)	26 F	1:04:03	183	×
209	KEN WARREN (/athlete/8220483)	56 M	1:04:11	413	×
210	ERIN HAYNES (/athlete/8220484)	24 F	1:04:15	115	×
211	TAMMIE ROBIE (/athlete/8220485)	43 F	1:04:16	314	*
212	MATTHEW VOGEL (/athlete/8220486)	36 M	1:04:25	632	*
213	TOM MCMULLIN (/athlete/8220487)	25 M	1:04:26	227	*
214	ROBERT HEWES (/athlete/8220488)	52 M	1:04:27	417	×
215	JOSEPH MCLAUGHLIN (/athlete/8220489)	38 M	1:04:29	237	×
216	CARLOS RIVERA (/athlete/8220490)	43 M	1:04:30	433	×
217	COLIN LOGHIN (/athlete/8220491)	42 M	1:04:32	266	*
218	KRISTEN LEGENDRE (/athlete/8220492)	33 F	1:04:48	186	*
219	DOUG GUERTIN (/athlete/8220493)	54 M	1:04:52	427	×
220	JOE O'CONNELL (/athlete/8220494)	30 M	1:04:57	235	بر

Rank ILTER RES	Athlete Name SULTS	Athlete Details	Time	Bib	Pir
221	STEPHEN SULLIVAN (/athlete/8220495)	53 M	1:05:06	212	*
					Q
222	MARCY CABANAS (/athlete/8220500)	36 F	1:05:07	497	*
GENDER	AGE GROUP Custom Clear Filters				
223	JACQUELYN JACKMAN (/athlete/8220497)	39 F	1:05:12	495	*
223	CHRIS GEORGE (/athlete/8220496)	35 M	1:05:12	547	*
225	PAUL DONOVAN (/athlete/8220498)	52 M	1:05:15	255	*
226	JOHN BROWN (/athlete/8220499)	60 M	1:05:16	62	*
227	FIL FARIA (/athlete/8220501)	53 M	1:05:17	264	*
228	MARK DINICOLA (/athlete/8220502)	50 M	1:05:21	367	*
229	BENJAMIN SMITH (/athlete/8220503)	24 M	1:05:22	668	*
230	DEIRDRE MARTYN (/athlete/8220504)	23 F	1:05:33	469	*
231	DEVIN AUCLAIR (/athlete/8220505)	32 M	1:05:40	667	*
232	RYAN TAINTOR (/athlete/8220506)	32 M	1:06:00	240	*
233	WILLIAM PINE (/athlete/8220507)	66 M	1:06:06	299	*
234	HEATHER LANE (/athlete/8220508)	41 F	1:06:07	440	*
235	AMY STEWART (/athlete/8220509)	34 F	1:06:12	401	*
236	EMILY LARSON (/athlete/8220510)	34 F	1:06:16	230	*
237	BRYAN RILEY (/athlete/8220511)	39 M	1:06:25	271	*
238	SARAH CULLINAN (/athlete/8220512)	31 F	1:06:27	489	*
239	TINA DOWLING (/athlete/8220513)	51 F	1:06:29	577	*

Rank FILTER RES	Athlete Name SULTS	Athlete Details	Time	Bib	Pin
240	SARAH SPENCER (/athlete/8220514)	26 F	1:06:31	280	*
					Q,
241 GENDER	TONY LY (/athlete/8220515) AGE GROUP Custom Clear Filters	30 M	1:06:32	338	*
242	SARAH AMIN (/athlete/8220516)	30 F	1:06:36	635	*
242	SAMITAMIN (Valuete, 0220010)	30 1	1.00.30	033	
243	EILEEN CAKOUROS (/athlete/8220517)	49 F	1:06:48	536	*
244	ROBERT DAY (/athlete/8220518)	58 M	1:06:54	358	*
245	STEPHANIE HARDY (/athlete/8220519)	38 F	1:06:54	70	*
246	KATRINA MARTYN (/athlete/8220520)	25 F	1:07:01	492	*
247	SARAH DOLVEN (/athlete/8220521)	48 F	1:07:02	522	*
248	JAMES WILSON (/athlete/8220522)	65 M	1:07:07	565	*
249	DAWN ROBERTS (/athlete/8220523)	46 F	1:07:09	569	*
250	JONATHAN MIGANOWICZ (/athlete/8220524)	31 M	1:07:30	317	*
251	VINCE FLAHERTY (/athlete/8220525)	50 M	1:07:35	581	*
252	KARLA STEELE (/athlete/8220526)	41 F	1:07:38	108	*
253	KAREN ENCARNACION (/athlete/8220527)	52 F	1:07:41	187	*
254	PATRICK PEZZATI (/athlete/8220528)	54 M	1:07:49	431	*
255	CHRISTINE HOWE (/athlete/8220529)	26 F	1:07:54	359	*
256	LE NGUYEN (/athlete/8220530)	27 M	1:07:59	699	*
257	BRIAN PICKELL (/athlete/8220531)	59 M	1:08:01	575	*
258	KATELYN TOCCI (/athlete/8220532)	36 F	1:08:02	583	*

Rank ILTER RES	Athlete Name SULTS	Athlete Details	Time	Bib	Pir
259	JACK WOZEK (/athlete/8220533)	43 M	1:08:04	301	*
					Q,
260	SHARON O'GRADY (/athlete/8220534)	45 F	1:08:09	308	*
GENDER	AGE GROUP Custom Clear Filters				
261	TAYLOR STOTT (/athlete/8220535)	25 F	1:08:14	324	*
262	NICK WIXOM (/athlete/8220536)	25 M	1:08:16	574	*
263	SARAH POPLAWSKI (/athlete/8220537)	40 F	1:08:17	175	*
264	KAREN MCGAHIE (/athlete/8220538)	55 F	1:08:22	101	*
265	JEFFREY BENOIT (/athlete/8220539)	40 M	1:08:27	697	*
266	ANTHONY LANDRY (/athlete/8220540)	50 M	1:08:29	249	*
267	DAVID KELLY (/athlete/8220541)	45 M	1:08:36	385	*
268	STACEY FEDERICO (/athlete/8220542)	41 F	1:08:37	146	*
269	LORI MUHR (/athlete/8220543)	52 F	1:08:37	537	*
270	CHIP MANN (/athlete/8220544)	65 M	1:08:38	296	*
271	LAUREN TARVIN (/athlete/8220545)	25 F	1:08:43	180	*
272	TODD ROBBINS (/athlete/8220546)	29 M	1:08:44	596	*
273	LAURA O'REGAN (/athlete/8220547)	31 F	1:08:51	552	*
274	NADINE PALMER (/athlete/8220548)	50 F	1:08:51	458	*
275	JEFF CAHILL (/athlete/8220549)	51 M	1:08:52	222	*
276	KARYN BENSON (/athlete/8220550)	34 F	1:08:53	6379	*
277	CHARLES KAUFMANN (/athlete/8220551)	63 M	1:09:07	316	*

Rank ILTER RES	Athlete Name SULTS	Athlete Details	Time	Bib	Pin
278	JENNA PALIN (/athlete/8220552)	30 F	1:09:11	600	*
					Q
279	BARBARA MCMANUS (/athlete/8220553)	50 F	1:09:12	649	*
GENDER	AGE GROUP Custom Clear Filters				
280	SUZANNE CHAVES (/athlete/8220554)	36 F	1:09:15	546	*
281	MATTHEW ADAMS (/athlete/8220555)	45 M	1:09:19	626	*
282	CANDICE WEISS (/athlete/8220556)	24 F	1:09:19	89	*
283	BRETT SWYGART (/athlete/8220557)	47 M	1:09:21	356	*
284	NICK PAQUETTE (/athlete/8220558)	48 M	1:09:24	309	*
285	SARAH MATTEODO (/athlete/8220559)	26 F	1:09:28	6384	*
286	MIKE FEDERICO (/athlete/8220560)	42 M	1:09:29	147	*
287	BARRY AUSKERN (/athlete/8220561)	58 M	1:09:30	425	*
288	THOMAS WOODWARD (/athlete/8220562)	36 M	1:09:31	544	*
289	MICHAEL MANOSH (/athlete/8220563)	34 M	1:09:33	6343	*
290	GORDON MACFARLAND (/athlete/8220564)	69 M	1:09:43	337	*
291	KATHLEEN GOODBERLET (/athlete/8220565)	44 F	1:09:50	398	*
292	ADAM WHITTEMORE (/athlete/8220566)	36 M	1:09:51	297	*
293	DAN MILTON (/athlete/8220567)	51 M	1:09:53	295	*
294	AMANDA MCCANN (/athlete/8220568)	44 F	1:09:59	128	*
295	ALLAN BATES (/athlete/8220569)	69 M	1:10:01	628	*
296	DAN FINKEL (/athlete/8220570)	41 M	1:10:05	111	

Rank ILTER RES	Athlete Name SULTS	Athlete Details	Time	Bib	Pi
296	BRYAN MEDEIROS (/athlete/8220571)	41 M	1:10:05	53	*
					Q,
298	TIERNEY CAREY (/athlete/8220572)	30 F	1:10:15	587	*
GENDER	AGE GROUP Custom Clear Filters				
299	LISA ZAPPALA (/athlete/8220573)	57 F	1:10:17	642	*
300	THOMAS PETERS (/athlete/8220574)	65 M	1:10:24	268	*
301	RACHEL COOK (/athlete/8220575)	33 F	1:10:24	612	*
302	TIM VAN ORDEN (/athlete/8220576)	49 M	1:10:26	377	*
303	ROBERT DAVIS (/athlete/8220577)	58 M	1:10:30	658	*
304	LOANNG MASCIARELLI (/athlete/8220578)	47 F	1:10:31	694	*
305	JEFF MAISTROSKY (/athlete/8220579)	37 M	1:10:34	278	*
306	ERICKA EMERSON (/athlete/8220580)	46 F	1:10:38	455	*
307	CHRIS DIEHL (/athlete/8220581)	56 M	1:10:41	504	×
308	SCOTT PETTINGELL (/athlete/8220582)	36 M	1:10:45	154	*
309	MARK GALLAGHER (/athlete/8220583)	54 M	1:10:49	468	*
310	BOB MAYER (/athlete/8220584)	62 M	1:10:49	644	*
311	NOEL CLARKE (/athlete/8220585)	54 M	1:10:53	182	*
312	SUE HACKNEY (/athlete/8220586)	61 F	1:10:54	589	*
313	MATTHEW KLINGER (/athlete/8220587)	14 M	1:11:22	410	*
314	STEPHEN BINDER (/athlete/8220588)	54 M	1:11:23	446	*
315	TERRENCE YOUNG (/athlete/8220589)	31 M	1:11:30	6399	×

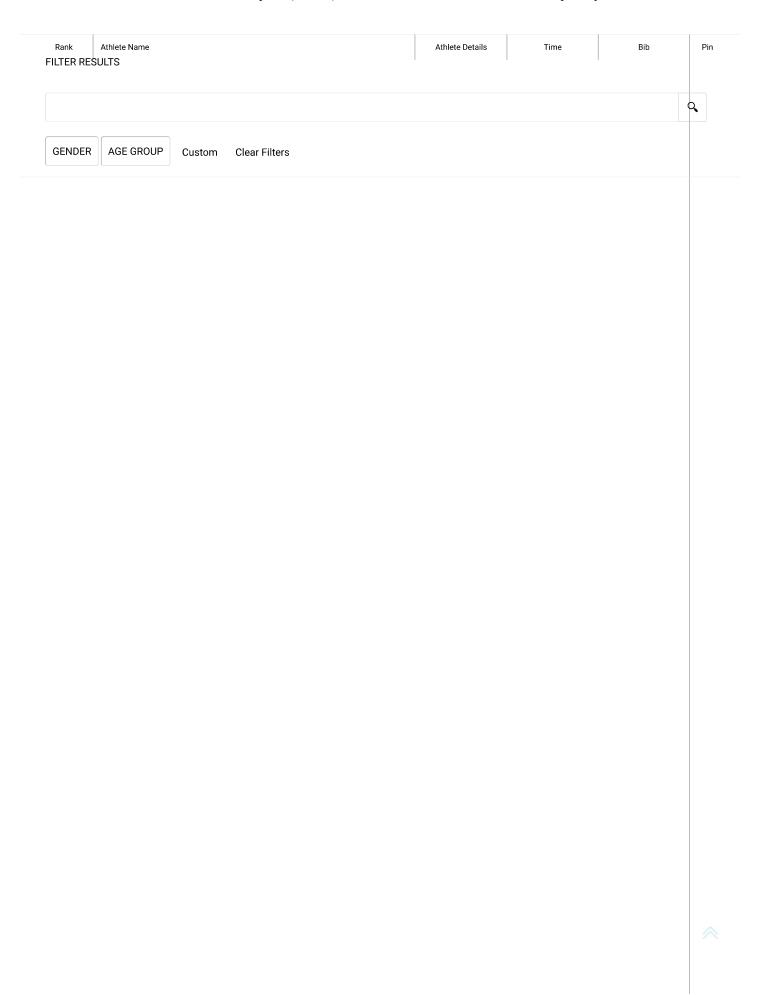
Rank FILTER RES	Athlete Name SULTS	Athlete Details	Time	Bib	Pi
316	VICTORIA BOK (/athlete/8220590)	56 F	1:11:33	300	*
					Q,
317	HENNING SMITH (/athlete/8220591)	42 M	1:11:37	1	*
GENDER	AGE GROUP Custom Clear Filters				
318	CHRIS BASHA (/athlete/8220592)	47 M	1:11:50	288	*
319	EVERETT MCBRIDE JR (/athlete/8220593)	63 M	1:11:58	447	*
320	STEVEN MCDANIEL (/athlete/8220594)	48 M	1:12:00	220	*
321	MATTHEW BICKFORD (/athlete/8220595)	27 M	1:12:05	601	*
322	KAREN DURANTE (/athlete/8220596)	67 F	1:12:07	445	*
323	KRISTIN TETRAULT (/athlete/8220597)	37 F	1:12:13	327	*
324	JASON LACHAPELLE (/athlete/8220598)	45 M	1:12:13	190	*
325	SARAH BARRETT (/athlete/8220599)	25 F	1:12:20	598	×
326	MICHAEL BRENNAN (/athlete/8220600)	54 M	1:12:21	200	*
327	NANCY RYAN (/athlete/8220601)	53 F	1:12:22	163	*
328	MARY HAYNES (/athlete/8220602)	51 F	1:12:24	388	*
329	CARRIE-ANNE DEDEO (/athlete/8220603)	40 F	1:12:28	474	*
330	DAVE BENOIT (/athlete/8220604)	54 M	1:12:29	678	*
331	JAYE MORGAN (/athlete/8220605)	21 F	1:12:36	350	*
331	ANNE CARNEY (/athlete/8220606)	50 F	1:12:36	5	*
333	VALERIE MOORE (/athlete/8220607)	26 F	1:12:47	24	*
334	ERIK DODGE (/athlete/8220608)	47 M	1:12:48	298	×

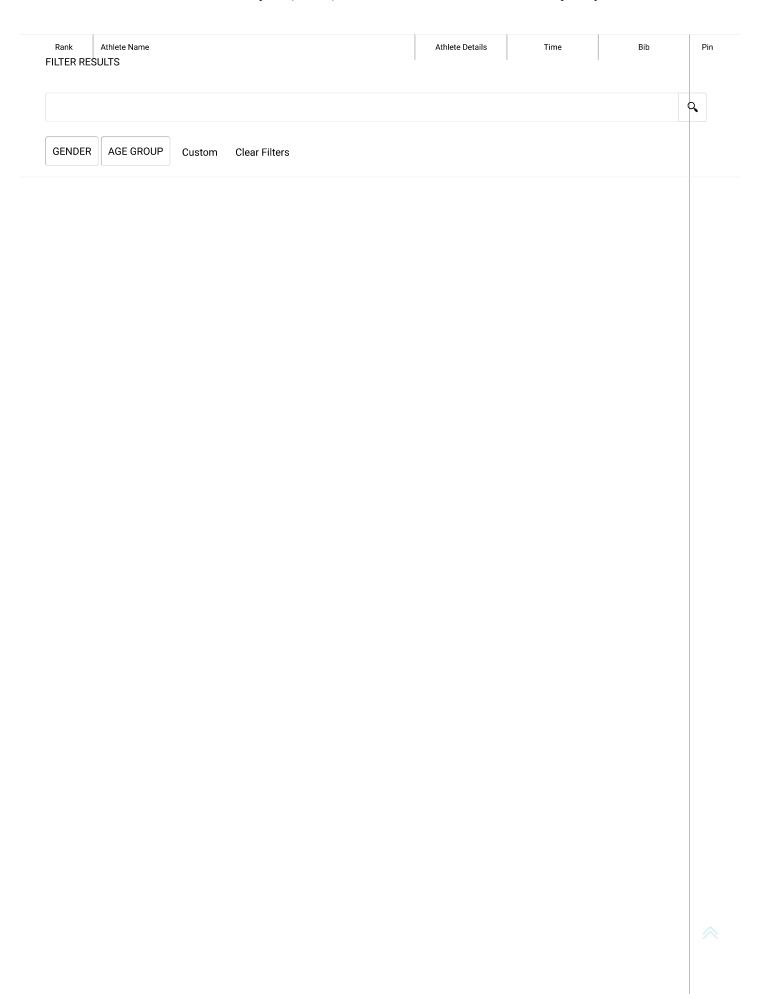
Rank ILTER RES	Athlete Name SULTS	Athlete Details	Time	Bib	P
335	BRIAN IGOE (/athlete/8220609)	64 M	1:12:55	700	*
					Q,
336	SIDNEY LETENDRE (/athlete/8220610)	63 F	1:13:03	193	*
GENDER	AGE GROUP Custom Clear Filters				
337	KEVIN PFAU (/athlete/8220611)	58 M	1:13:05	432	*
338	DAN MCNAIR (/athlete/8220612)	43 M	1:13:22	429	*
339	DAVID ABBOTT (/athlete/8220613)	55 M	1:13:29	639	*
340	MICHAEL QUINN (/athlete/8220614)	54 M	1:13:32	16	*
341	TERRI POWELL (/athlete/8220615)	50 F	1:13:36	15	*
342	PAUL LABEAUME (/athlete/8220616)	34 M	1:13:52	691	*
343	HEATHER WELCH (/athlete/8220617)	46 F	1:13:58	637	×
344	BARRY CAMILLE (/athlete/8220618)	61 M	1:14:10	671	*
345	CHERYL FORTIER (/athlete/8220619)	34 F	1:14:28	643	×
346	JACQUELINE CYGELMAN (/athlete/8220622)	26 F	1:14:28	389	×
346	SARAH ROY (/athlete/8220620)	47 F	1:14:28	12	×
346	KEVIN CORMIER (/athlete/8220621)	43 M	1:14:28	262	*
349	LIZ CHAMPAGNE (/athlete/8220623)	60 F	1:14:28	257	*
350	JOHN HACKNEY (/athlete/8220624)	72 M	1:14:34	234	*
351	JONATHAN LURIE (/athlete/8220625)	49 M	1:14:35	37	*
352	MIKE HOVAGIMIAN (/athlete/8220626)	61 M	1:14:38	670	×
353	KARIN GEORGE (/athlete/8220627)	53 F	1:14:40	372	*

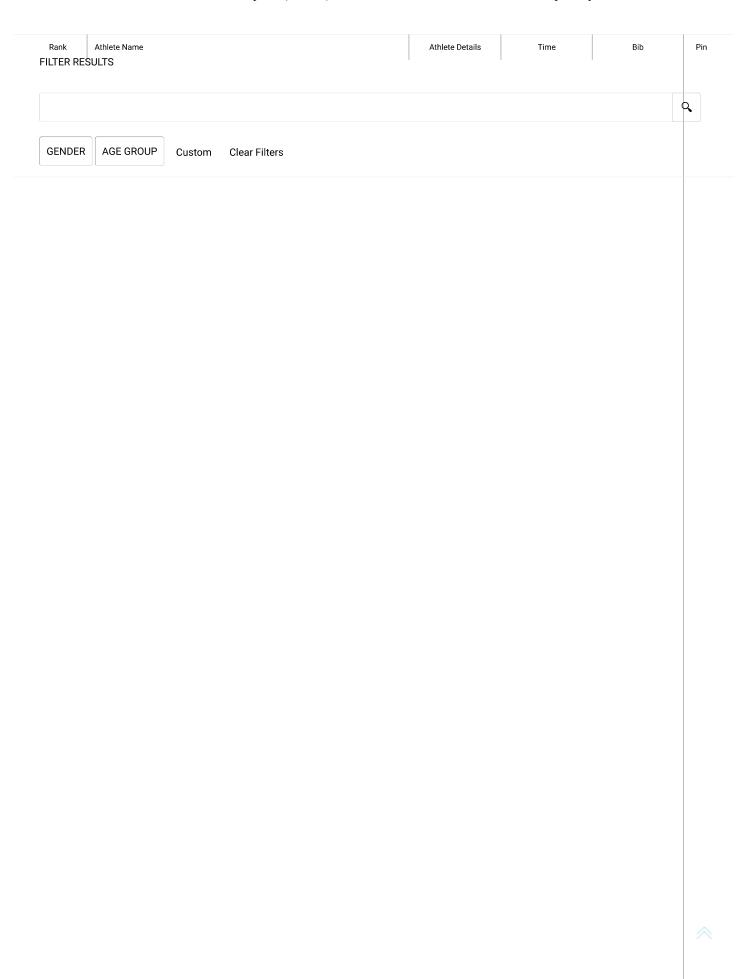
Rank ILTER RES	Athlete Name SULTS	Athlete Details	Time	Bib	Pi
354	JOANNE HILL (/athlete/8220628)	53 F	1:14:41	523	*
					Q)
355	EDWIN EMATA (/athlete/8220629)	48 M	1:14:45	236	*
GENDER	AGE GROUP Custom Clear Filters				
356	LUCIA ALZAGA (/athlete/8220630)	42 F	1:14:50	6340	*
357	JOSEPH ANTAKI (/athlete/8220631)	56 M	1:14:58	148	*
358	GEOFFREY CARDNER (/athlete/8220632)	47 M	1:15:09	25	*
359	ALLEIGH MATTHEWS (/athlete/8220633)	32 F	1:15:12	638	*
360	MARY GUERTIN (/athlete/8220634)	52 F	1:15:14	428	*
361	RAHTAMIAN LUMPKINS (/athlete/8220635)	46 M	1:15:16	6387	*
362	LAURA HAST (/athlete/8220636)	58 F	1:15:26	208	*
363	MARK WELBURN (/athlete/8220637)	45 M	1:15:36	363	*
364	DEBRA JOHNSON (/athlete/8220638)	59 F	1:15:43	515	*
365	PAUL DONOUGHE (/athlete/8220639)	55 M	1:15:47	441	*
366	LIN ZHANG (/athlete/8220640)	56 F	1:15:49	130	*
367	TIM O'BRIEN (/athlete/8220641)	46 M	1:15:55	365	*
368	COURTNEY AUCLAIR (/athlete/8220642)	32 F	1:15:57	666	*
369	EDWARD LUDWIGSON (/athlete/8220643)	44 F	1:16:02	684	*
370	HALE PINAR ZENGINGONUL (/athlete/8220644)	54 F	1:16:03	451	*
371	EMILY SCHOEMMELL (/athlete/8220645)	33 F	1:16:04	210	*
372	DOUG CORCORAN (/athlete/8220646)	45 M	1:16:05	6390	*

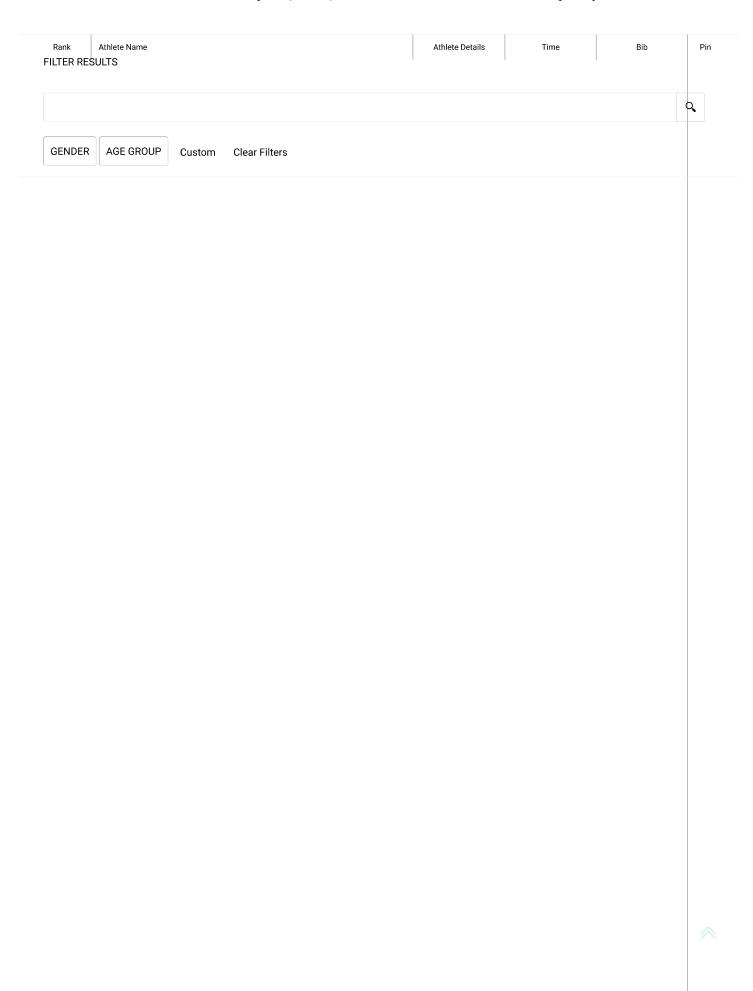
Rank ILTER RES	Athlete Name SULTS	Athlete Details	Time	Bib	P
373	CHRISTOPHER NOYES (/athlete/8220647)	39 M	1:16:07	114	×
					Q,
374	PHOEBE SELTZER (/athlete/8220648)	22 F	1:16:10	150	*
GENDER	AGE GROUP Custom Clear Filters				
375	TIM DENSON (/athlete/8220649)	50 M	1:16:11	669	*
376	ELIZABETH CONGO (/athlete/8220650)	27 F	1:16:12	505	*
377	PATRICK WALTERS (/athlete/8220651)	56 M	1:16:14	294	×
378	BRAD SEMLE (/athlete/8220652)	50 M	1:16:22	213	×
379	STEPHEN PECKICONIS (/athlete/8220653)	59 M	1:16:25	470	×
380	CAROLINE CONENA (/athlete/8220654)	26 F	1:16:46	664	×
381	DONNA ANTKOWIAK (/athlete/8220655)	58 F	1:16:49	63	×
382	SHIOBBEAN LEMME (/athlete/8220656)	50 F	1:17:04	430	×
383	KEITH TULLY (/athlete/8220657)	46 M	1:17:06	6382	×
384	CHRISTINE CRONIN (/athlete/8220658)	53 F	1:17:23	124	×
385	PATRICIA CLARK (/athlete/8220659)	58 F	1:17:29	534	×
386	GRETCHEN LAMBERT (/athlete/8220660)	28 F	1:17:30	184	×
387	JENNIFER LYNCH (/athlete/8220661)	47 F	1:17:42	100	×
388	JENNIFER FEASTER (/athlete/8220662)	43 F	1:17:43	665	×
389	AMY VERREAULT (/athlete/8220663)	37 F	1:17:45	318	*
390	STEVEN GALLOWAY (/athlete/8220664)	55 M	1:17:49	6395	×
391	AMBER ROBBINS (/athlete/8220665)	35 F	1:17:52	542	ير پر

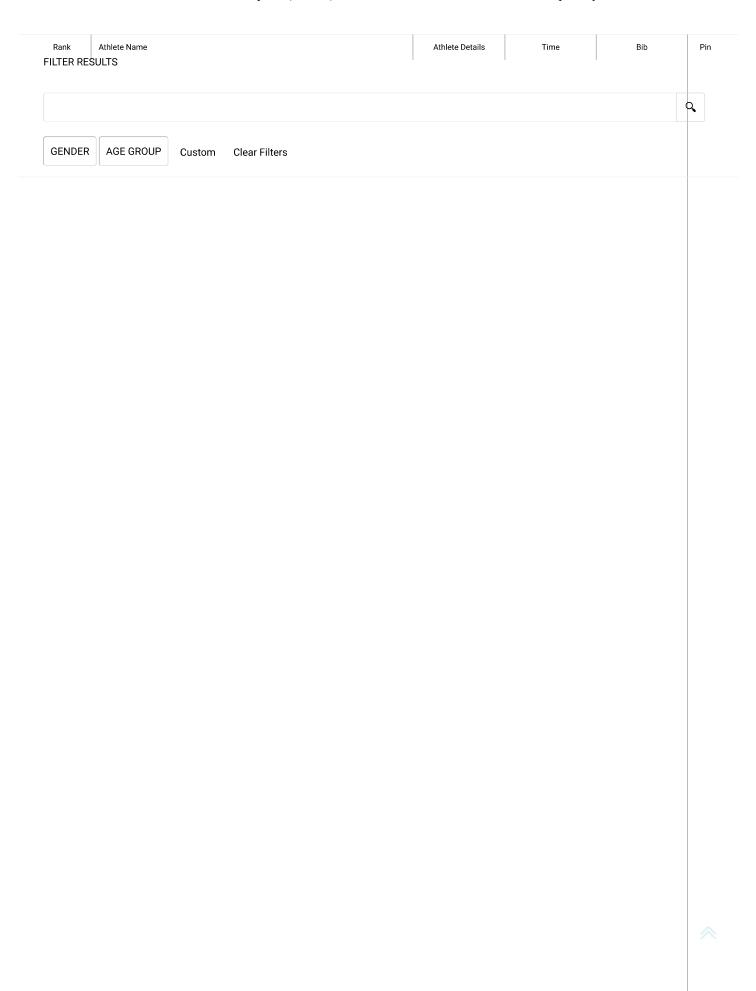
Rank LTER RES	Athlete Name SULTS	Athlete Details	Time	Bib	Piı
392	LISA DOUCETT (/athlete/8220666)	62 F	1:17:55	344	*
					Q)
393	JENNIFER SMITH (/athlete/8220667)	37 F	1:17:58	82	*
GENDER	AGE GROUP Custom Clear Filters				
394	SHAHDOKHT (/athlete/8220668)	55 F	1:18:06	675	*
395	TOM KOLB (/athlete/8220669)	62 M	1:18:18	195	*
396	CAYLA KALINOWSKI (/athlete/8220670)	23 F	1:18:20	655	*
397	PATRICIA KELLY (/athlete/8220671)	37 F	1:18:26	459	*
398	MIKE NIXON (/athlete/8220672)	38 M	1:18:27	13	*
399	DALE FINGAR (/athlete/8220673)	57 F	1:18:34	22	*
400	SEAN PATTEN (/athlete/8220674)	49 M	1:18:35	84	*



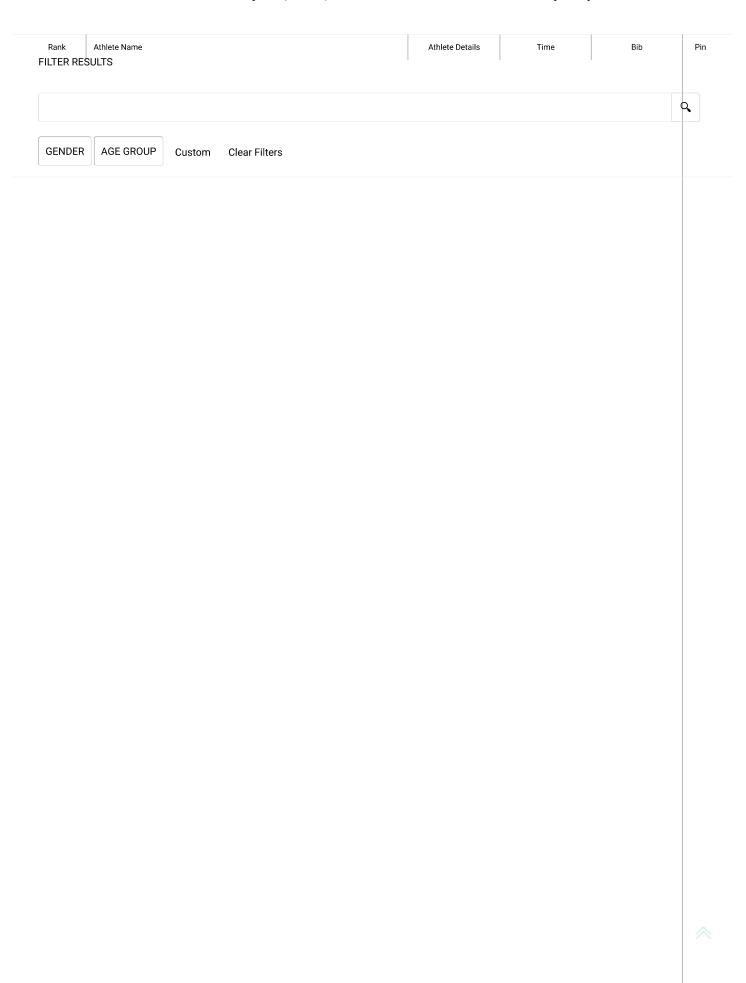


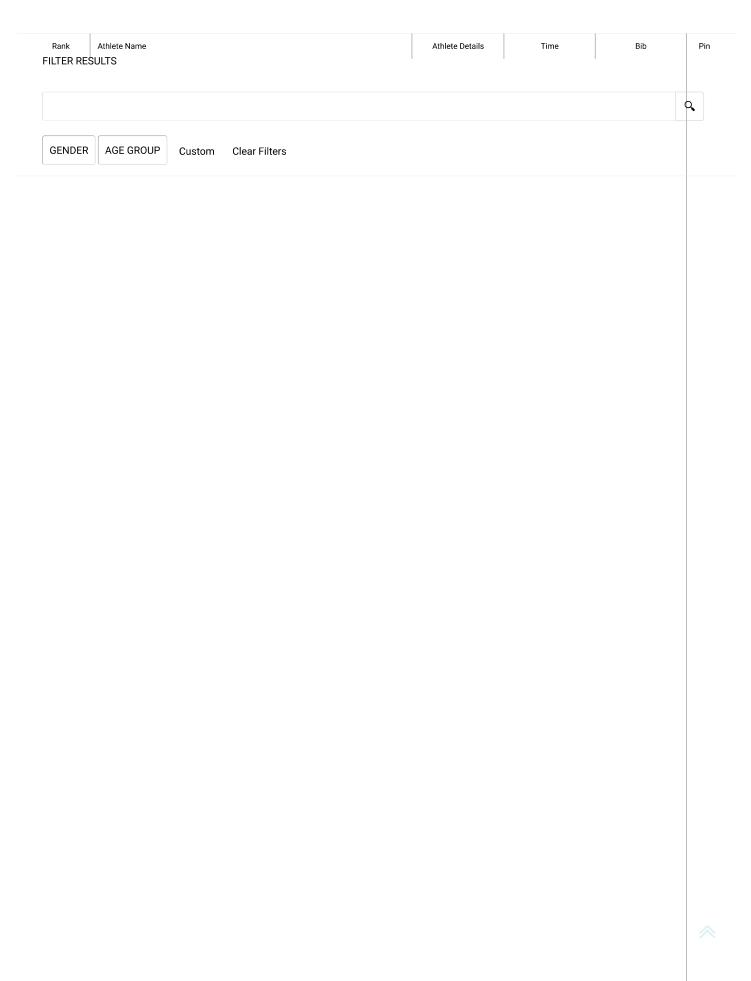


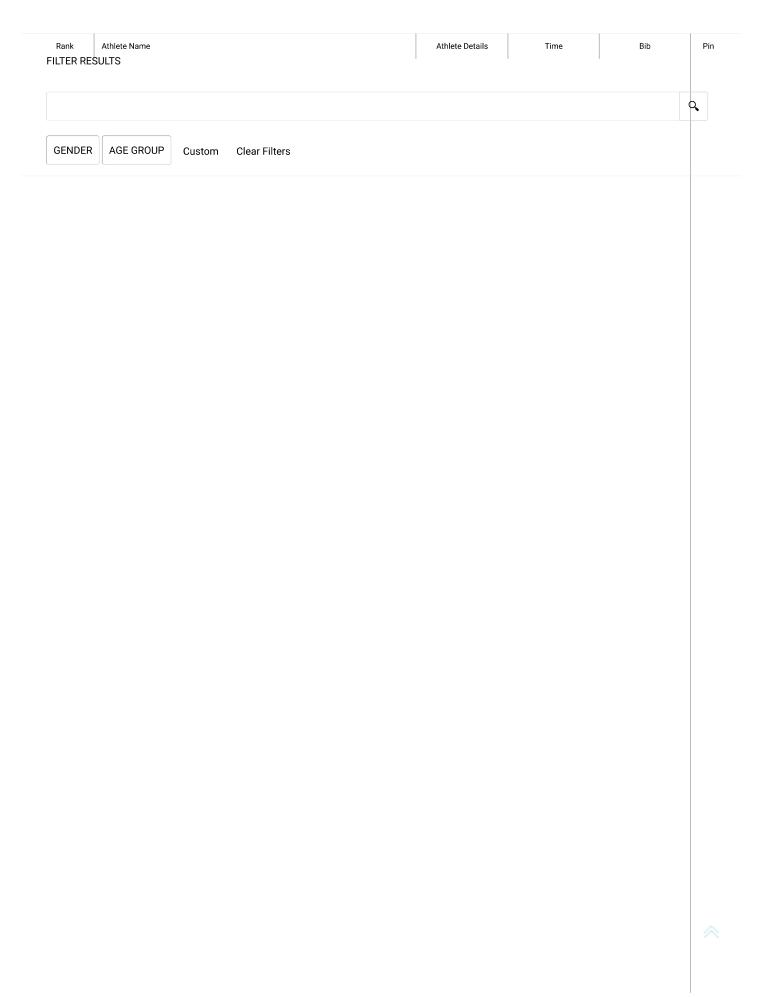


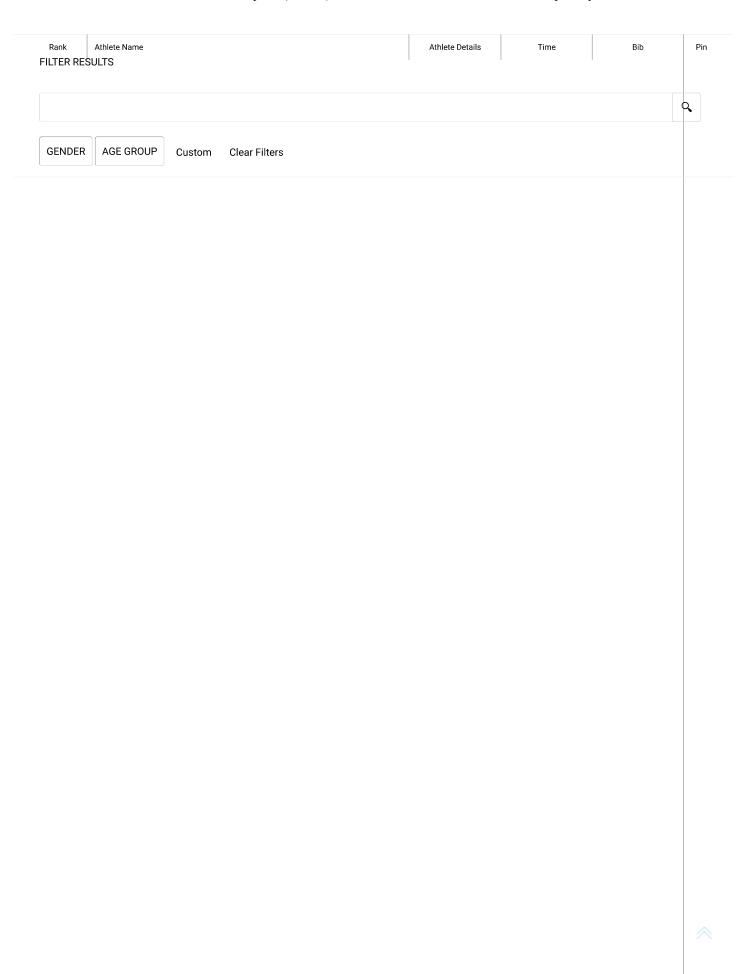


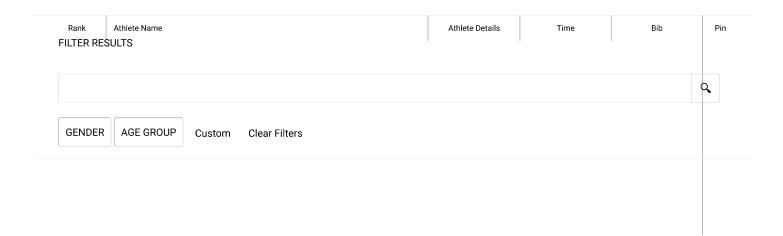


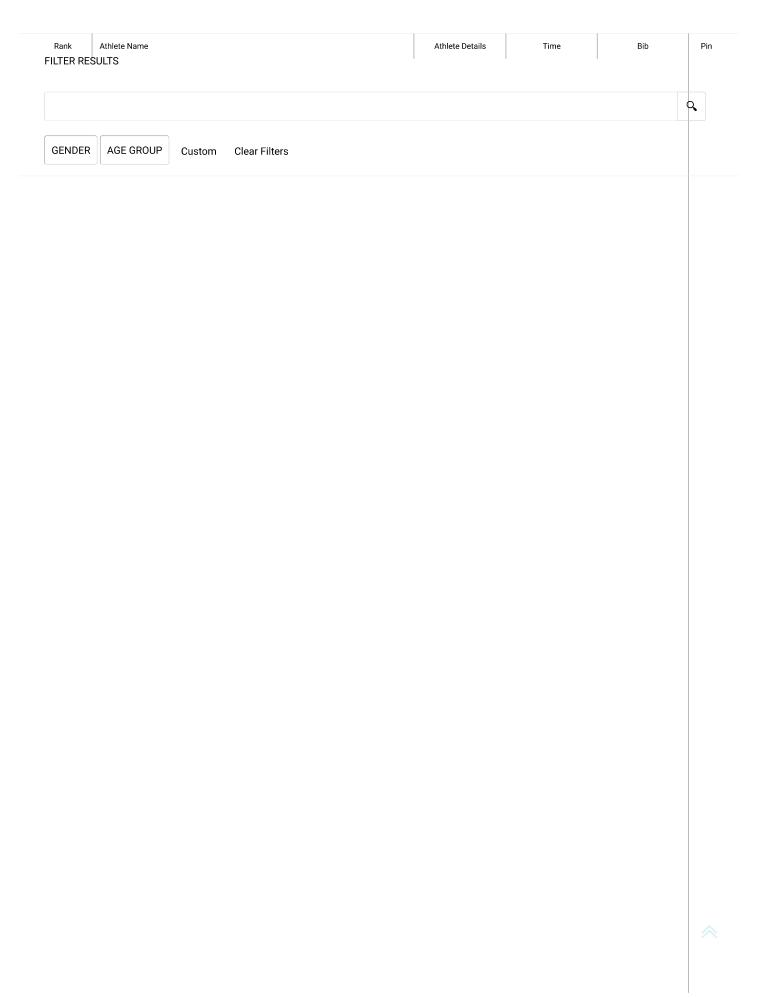


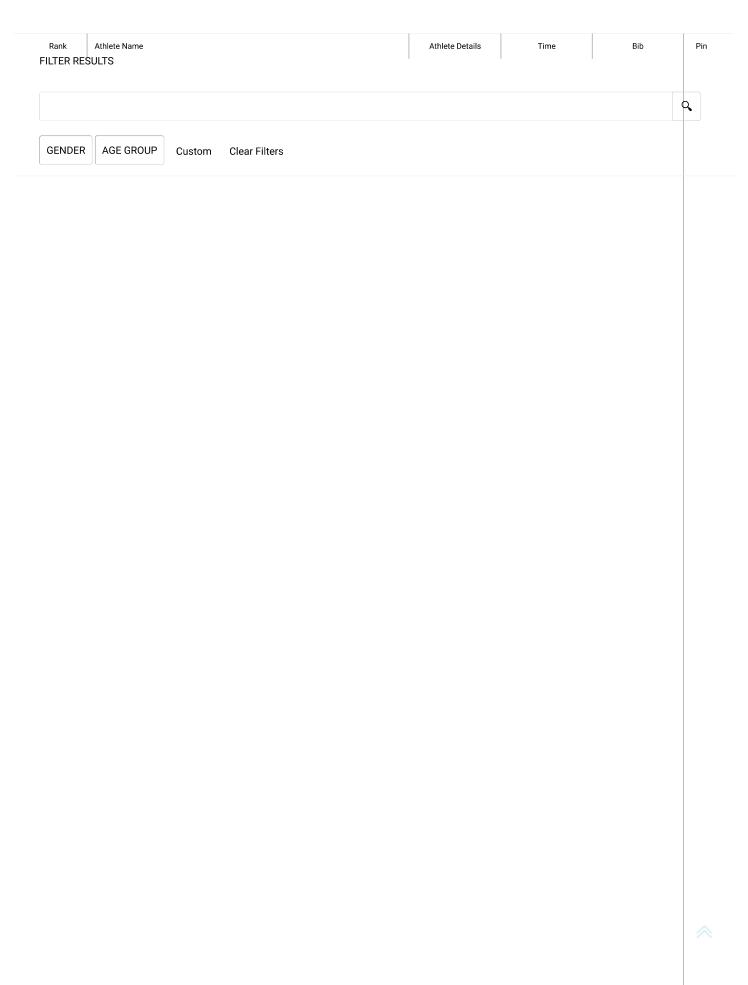


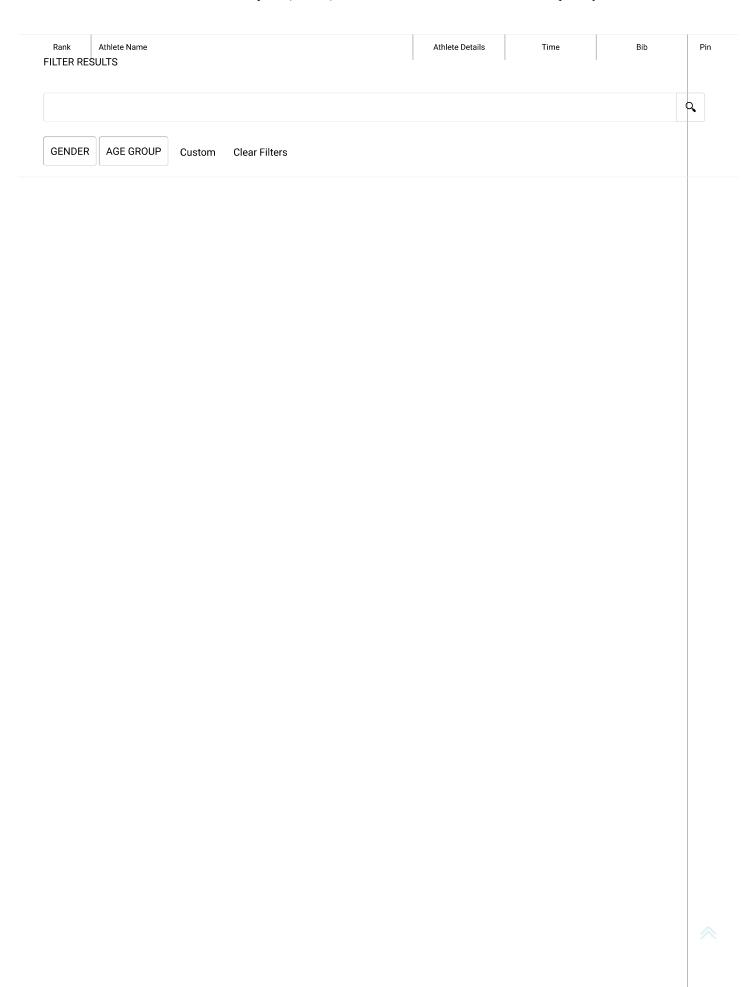


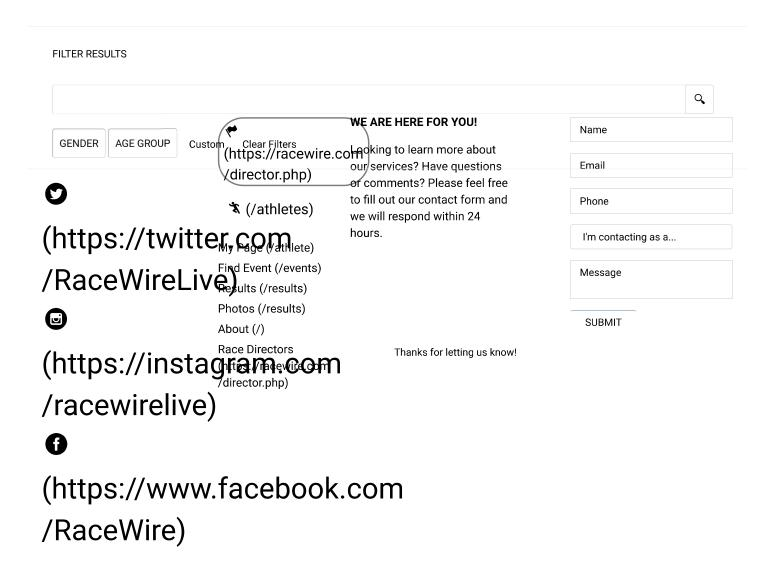












Copyright ©2020 RaceWire LLC. All rights reserved. | Terms of Service (/terms) | Privacy Policy (/privacy) | Site Map (http://racewire.com/Sitemap.php)